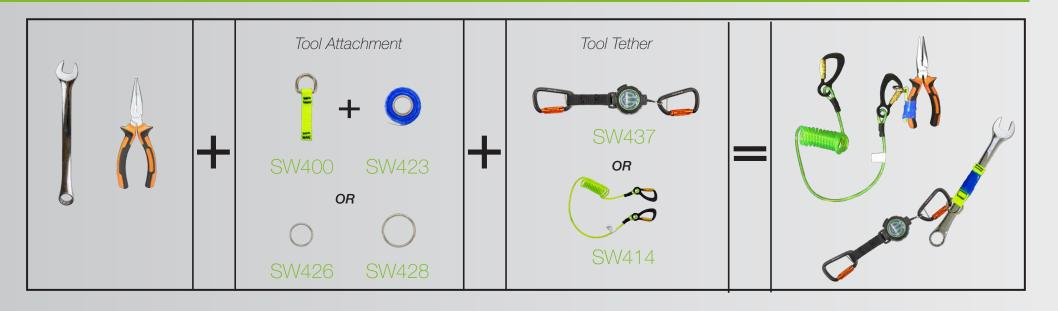
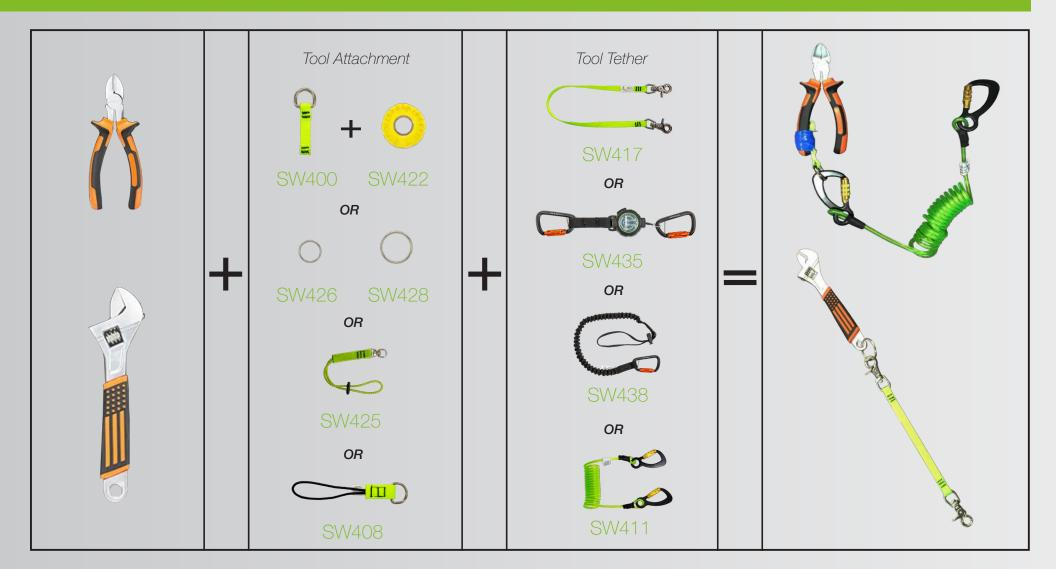
Sample Connection Options for 1 lb. Tools



Sample Connection Options for 2 lb. Tools



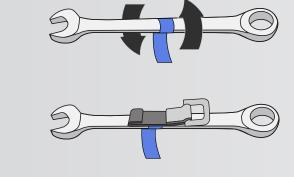
SAFEWAZE.COM • Phone: 704-262-7893

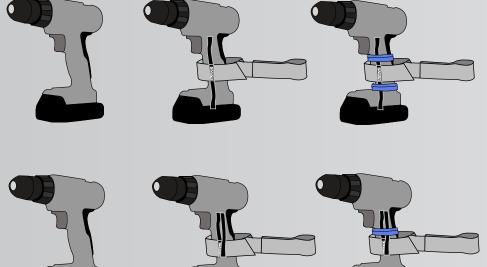


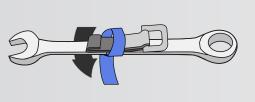


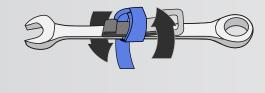
How to Install Your Tool Attachment Using the **ToolCuffs Tool Tape**

SAFEWAZE







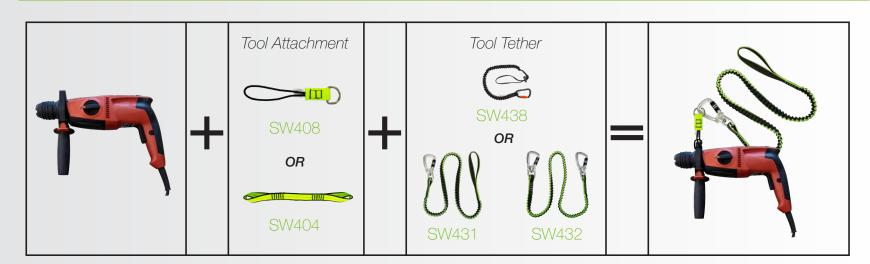


Installing the SW406 or SW407 Installing the SW400 or SW402

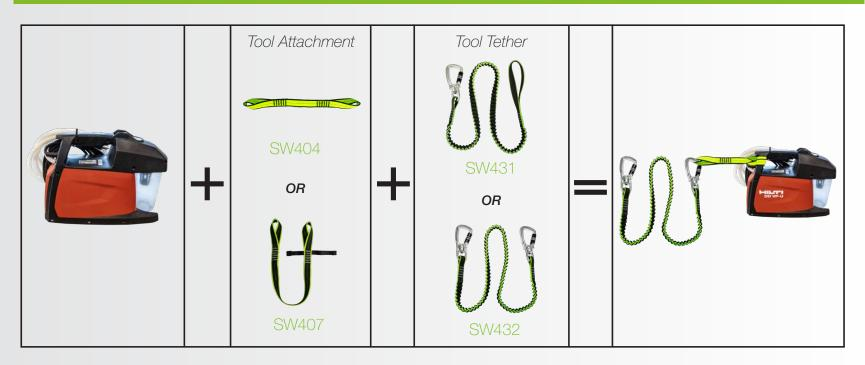
Sample Connection Options for 5 lb. Tools




Sample Connection Options for 15 lb. Tools




Sample Connection Options for 35 lb. Tools



Sample Connection Options for 80 lb. Tools



Tools Attachments & Accessories





Free Fall Impact Force Chart			
FREE FALL IMPACT FORCE CHART			
Feet	6	50	100
Impact Force Rating in Pounds			
Pounds			
1	59.3	493.8	987.6
2			
5	296.5	2,469.0	4,938.0
15	889.4	7,407.0	14,814.0
35	2,075.3	17,282.9	34,565.9
80	4,743.6	39,503.9	79,007.7

CHART WARNING: An object dropped at any height should be considered dangerous or even deadly. The puropse of this chart is to emphasize the enourmous impace forces generated with an object dropped from height.



SAFEWAZE TOOLCUFFSTM



Check out ToolCuffs online by scanning this code.



